

GRADUATION EXIT SURVEY 2018

Jaime Heckstall

ROANOKE-CHOWAN COMMUNITY COLLEGE



Graduate Exit Survey Fiscal Year 2017-2018

Introduction

Students completing application for graduation are required to complete the online Graduate Exit Survey. The survey asks students about their intended degrees, their satisfaction with services at R-CCC, and their future educational or career plans. This survey has been modified over the past year to include new programs or changes to existing programs.

Methodology

Survey responses are collected online throughout the academic year using Survey Monkey. Additional surveying is done at graduation rehearsal by the Institutional Research and Planning Director. This year the QR barcode was implemented so the students could complete the survey on-site using their electronic devices. The paper surveys are manually entered in the software and downloaded at the end of the fiscal year.

Of the 127 graduates, 85 (67%) completed the Graduate Survey. Results not equaling 85 are because of graduates' omissions of answers.

Summary of Findings

In 2018, our 127 graduates earned 91 certificates, 20 diplomas, and 70 associate degrees equaling 181 total awards. The programs represented by those surveyed include Air Condition, Heat, and Refrigeration Technology, Associate in Arts, Associate Degree in Nursing, Associate in

Fine Arts, Associate in General Education,
Associate in Applied Science, Associate in
Science, Barbering, Business
Administration, Cosmetology, Criminal
Justice Technology, Early Childhood
Education, Human Service Technology,
Industry System Technology, Medical Office
Administration, Welding Technology,
Emergency Medical Science, and High
School Equivalency Diploma formerly
referred to as (GED).

Highlighted Results

The three-degree programs with highest number of graduates were Associate in Arts (21%), Associate in Science (19%), and Medical Office Administration (14%). The Associate Degree in Nursing followed with 9.5% of the graduates.

Survey results show 91.5% of our student indicated their reason for attending R-CCC was to earn an associate degree, diploma, or certificate, while 40.2% indicated they attended R-CCC to transfer to a 4-year college/university and prepare/get a new job.

Also, 76.8% our students indicated they completely accomplished their goal(s) for attending R-CCC, while only 1% indicated they did not accomplish their goal(s) for attending R-CCC.

Satisfaction and Student Experience

More than 75% of the graduates reported being either satisfied or very satisfied with the overall quality of instruction in program



Graduate Exit Survey Fiscal Year 2017-2018

area courses, while 80% were either satisfied or very satisfied in the overall quality of academic program. Over 76 % of the graduates indicated being either satisfied or very satisfied in 12 of the 12 areas identified in the survey. Graduates were least satisfied with information about financial aid (65.4%) and student activities (67.5%). The graduates indicated they were most satisfied with services received during admissions (91%) and registration (90%).

Future Plans

Over half (55.7%) of the graduates responding plan on transferring to a fouryear college/university after graduation. Of that group, 18.4% indicated Elizabeth City State University as their likely choice with East Carolina University the next transfer choice at 12%. North Carolina Central University, North Carolina Agricultural and Technical State University, Western Carolina University, Fayetteville State University, University of North Carolina at Wilmington, and North Carolina State University, University of North Carolina Chapel Hill, and University of North Carolina Asheville were also listed in the top 10 college/universities transfer choices. All of which are within the University of North Carolina System. Private colleges mentioned were Chowan University, Lenoir Rhyne University, Shaw University, and North Carolina Wesleyan College. One outof-state college was indicated, the University of South Carolina Upstate. Martin Community College, Pitt Community College, Thomas Nelson Community College and Wake Technical Community College were indicated as community college transfer choices.

Employment

Nearly one-fourth of graduates, 20.3%, reported they will accept employment after graduation. More than 70% of graduates reported that the employment they are accepting is job related to the training they received at R-CCC. Over 76% of graduates indicated that they either agree or strongly agree that the education received at R-CCC has prepared them for the workforce or higher education.

Summary

Overall, 77.7% of the graduates responding indicated they were either satisfied or very satisfied with the quality of the College. Summarily, 86% graduates indicated that they would still choose to attend R-CCC if they had it to do all over again.

APPENDIX

2018 Graduation Student	Exit Survey		
information about the futur will be used by the institution accreditation purposes. You will your individual respons	ocoming graduation! The Gradu e of all graduates and help us e on in aggregate form only for a ur name will not be associated w ses be disclosed. As part of the you in advance for sharing your	ffectively tell the 'Wave Sto ccountability, program revie with any of the data during graduation process, partici	ry.' The results ew and reporting nor pation in the

A	Air Cond., Heating & Refrigeration Technology
	Associate in Arts
	Associate Degree in Nursing
A	Associate in Fine Arts
A	Associate in General Education
A	Associate in Science
_ A	Associate in Applied Science
В	Barbering
В	Bio-Technology
В	Business Administration
_ c	Computer Information Technology
_ c	Cosmetology
_ c	Criminal Justice Technology
E	Early Childhood Education
О	Human Services Technology
О	Human Services Technology: Mental Health Concentration
	ndustrial Systems Technology
	nformation Technology
_ M	Medical Office Administration
) o	Office Administration
_ w	Veb Technologies
_ w	Velding Technology
E	Emergency Medical Science
G	General Equivalency Diploma (GED)
Other ((please specify)

18 Graduation S	tudent Exit Sur	vey		
2. My goal(s) for a	ttending R-CCC	were: (mark all tha	t apply)[Q1]	
Earning an asso	ciate degree, diploma	a, or certificate from R-0	ccc	
Preparing for/get	ting a new job			
Improving existing	g job skills			
Transferring to a	four-year college/uni	versity		
Personal interest	:			
Other (please specify)				
	all of my goals fo	or attending R-CCC		
Yes, completely				
Yes, partially				
No				

Quality of instruction in other courses Quality of instruction in other courses Overall quality of academic program Academic Advising Overall quality of Learning Resources Center Registration Admissions Student activities Campus security Information about financial aid Campus atmosphere Overall Quality of the College Other (please specify)	Quality of instruction in	Very Satisfied	Satisfied	Neutral	Dissatisfied	Very Dissatisfied	Unkno
other courses Overall quality of academic program Academic Advising Overall quality of Learning Resources Center Registration Admissions Student activities Campus security Information about financial aid Campus atmosphere Overall Quality of the College							
academic program Academic Advising Overall quality of Learning Resources Center Registration Admissions Student activities Campus security Information about financial aid Campus atmosphere Overall Quality of the College							
Overall quality of Learning Resources Center Registration							C
Learning Resources Center Registration Admissions Student activities Campus security Information about financial aid Campus atmosphere Overall Quality of the College	Academic Advising						C
Admissions Student activities Campus security Information about financial aid Campus atmosphere Overall Quality of the College	Learning Resources						
Student activities	Registration						\subset
Campus security Information about financial aid Campus atmosphere Overall Quality of the College	Admissions						C
Information about financial aid Campus atmosphere Overall Quality of the College	Student activities						\subset
financial aid Campus atmosphere Overall Quality of the College	Campus security						\subset
Overall Quality of the College							
College	Campus atmosphere						C
Other (please specify)							
	Other (please specify)						

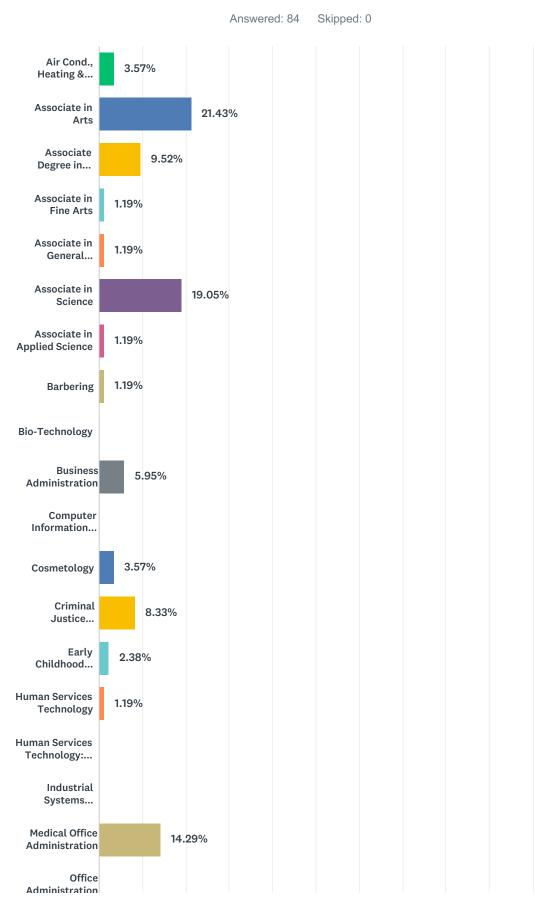
18 Graduation Student Exit Survey
5. What are your plans after graduation?[Q1]
Continue education
Transfer to a 4 year University
Move from area
Accept employment
Other
6. If accepting ampleyment, is this ich related to the training you received at D. CCC2
6. If accepting employment, is this job related to the training you received at R-CCC?
Yes
○ No
7. If transferring to another college or university, please provide the name of the college or university to which you have been accepted:
<u>, </u>

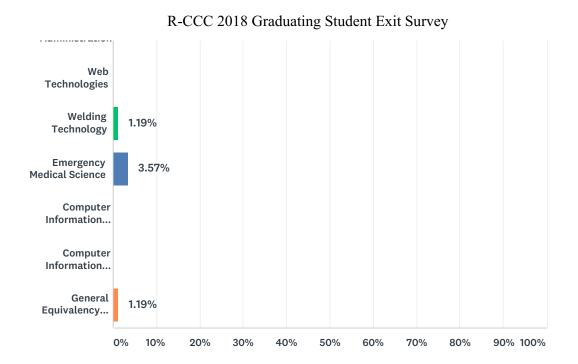
	Graduation Student Exit Survey
8. T	To what extent do you agree or disagree that the education you received at R-CCC has prepared yo
the	workforce or higher education?
	Strongly Disagree
	Disagree
	Not Sure
	Agree
	Strongly Agree
9. If	f you were to begin again (i.e., if you had to do it over again), would you choose to attend R-CCC?
	Yes
	No
If no	o, why?

2018 Graduation Student Exit Su	rvey	
If you have any recommendations for please state them here.	improving the program you are completing	ng, or improving college services or environment,
piease state them here.		
		-

APPENDIX B

Q1 From which program are you graduating?





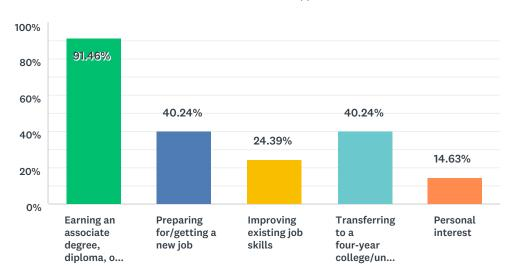
ANSWER CHOICES	RESPONSES	
Air Cond., Heating & Refrigeration Technology	3.57%	3
Associate in Arts	21.43%	18
Associate Degree in Nursing	9.52%	8
Associate in Fine Arts	1.19%	1
Associate in General Education	1.19%	1
Associate in Science	19.05%	16
Associate in Applied Science	1.19%	1
Barbering	1.19%	1
Bio-Technology	0.00%	0
Business Administration	5.95%	5
Computer Information Technology	0.00%	0
Cosmetology	3.57%	3
Criminal Justice Technology	8.33%	7
Early Childhood Education	2.38%	2
Human Services Technology	1.19%	1
Human Services Technology: Mental Health Concentration	0.00%	0
Industrial Systems Technology	0.00%	0
Medical Office Administration	14.29%	12
Office Administration	0.00%	0
Web Technologies	0.00%	0
Welding Technology	1.19%	1

R-CCC 2018 Graduating Student Exit Survey

Emergency Medical Science	3.57%	3
Computer Information Technology-Basic Certificate	0.00%	0
Computer Information Technology-Web Security	0.00%	0
General Equivalency Diploma (GED)	1.19%	1
TOTAL		84

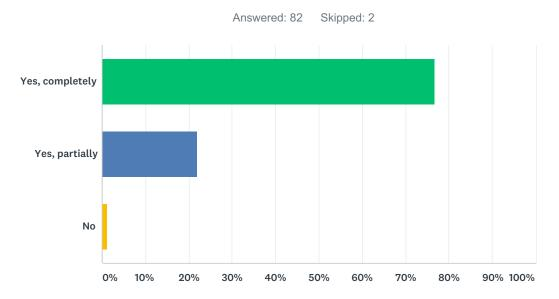
Q2 My goal(s) for attending R-CCC were: (mark all that apply)[Q1]

Answered: 82 Skipped: 2



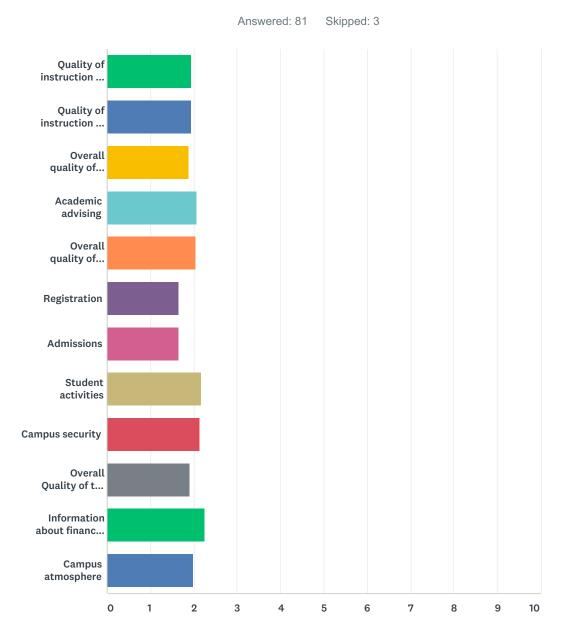
ANSWER CHOICES	RESPONSES	
Earning an associate degree, diploma, or certificate from R-CCC	91.46%	75
Preparing for/getting a new job	40.24%	33
Improving existing job skills	24.39%	20
Transferring to a four-year college/university	40.24%	33
Personal interest	14.63%	12
Total Respondents: 82		

Q3 I accomplished all of my goals for attending R-CCC.



ANSWER CHOICES	RESPONSES	
Yes, completely	76.83%	63
Yes, partially	21.95%	18
No	1.22%	1
TOTAL		82

Q4 Please rate your satisfaction with the following factors and services: [Q1]



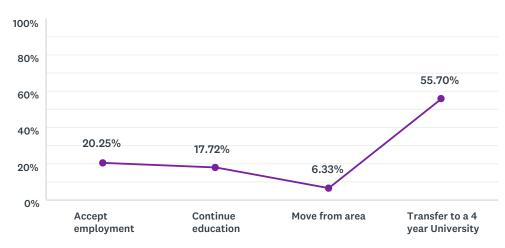
	VERY SATISFIED	SATISFIED	NEUTRAL	DISSATISFIED	VERY DISSATISFIED	UNKNOWN	TOTAL	WEIGHTED AVERAGE
Quality of instruction in program area courses	35.80% 29	39.51% 32	19.75% 16	3.70%	1.23% 1	0.00%	81	1.95
Quality of instruction in other courses	35.80% 29	41.98% 34	18.52% 15	1.23% 1	0.00%	2.47% 2	81	1.95
Overall quality of academic program	33.75% 27	46.25% 37	18.75% 15	0.00%	1.25% 1	0.00%	80	1.89

R-CCC 2018 Graduating Student Exit Survey

Academic	43.21%	24.69%	20.99%	6.17%	2.47%	2.47%	04	2.07
advising	35	20	17	5	2	2	81	2.07
Overall quality	40.00%	31.25%	21.25%	2.50%	0.00%	5.00%		
of Learning Resources Center	32	25	17	2	0	4	80	2.06
Registration	51.85%	38.27%	7.41%	0.00%	0.00%	2.47%		
3	42	31	6	0	0	2	81	1.65
Admissions	51.90%	39.24%	5.06%	1.27%	0.00%	2.53%		
	41	31	4	1	0	2	79	1.66
Student	32.50%	35.00%	23.75%	3.75%	1.25%	3.75%		
activities	26	28	19	3	1	3	80	2.17
Campus	34.57%	39.51%	17.28%	1.23%	1.23%	6.17%		
security	28	32	14	1	1	5	81	2.14
Overall Quality	40.74%	37.04%	16.05%	4.94%	0.00%	1.23%		
of the College	33	30	13	4	0	1	81	1.90
Information	40.74%	24.69%	18.52%	7.41%	1.23%	7.41%		
about financial aid	33	20	15	6	1	6	81	2.26
Campus	33.75%	43.75%	17.50%	2.50%	1.25%	1.25%		
atmosphere	27	35	14	2	1	1	80	1.98

Q5 What are your plans after graduation?[Q1]

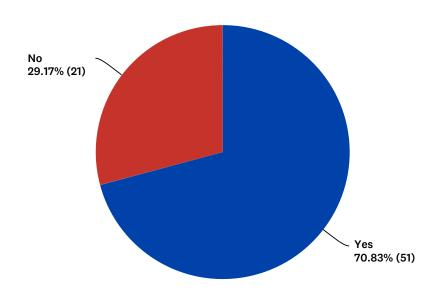
Answered: 79 Skipped: 5



ANSWER CHOICES	RESPONSES	
Accept employment	20.25%	16
Continue education	17.72%	14
Move from area	6.33%	5
Transfer to a 4 year University	55.70%	44
TOTAL		79

Q6 If accepting employment, is this job related to the training you received at R-CCC?

Answered: 72 Skipped: 12

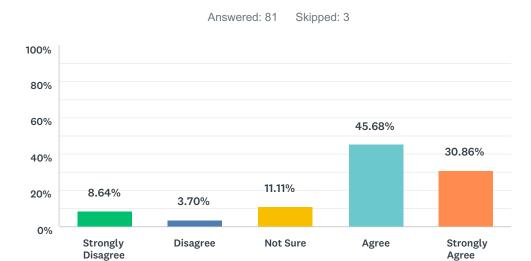


ANSWER CHOICES	RESPONSES	
Yes	70.83%	51
No	29.17%	21
TOTAL		72

Q7 If transferring to another college or university, please provide the name of the college or university to which you have been accepted:

Answered: 49 Skipped: 35

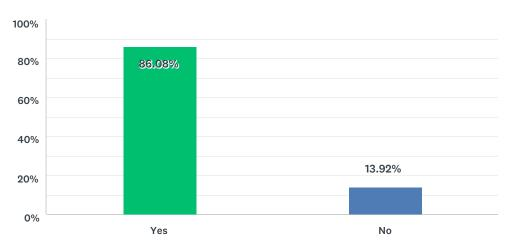
Q8 To what extent do you agree or disagree that the education you received at R-CCC has prepared you for the workforce or higher education?



ANSWER CHOICES	RESPONSES	
Strongly Disagree	8.64%	7
Disagree	3.70%	3
Not Sure	11.11%	9
Agree	45.68%	37
Strongly Agree	30.86%	25
TOTAL		81

Q9 If you were to begin again (i.e., if you had to do it over again), would you choose to attend R-CCC?





ANSWER CHOICES	RESPONSES	
Yes	86.08%	68
No	13.92%	11
TOTAL		79

Q10 If you have any recommendations for improving the program you are completing, or improving college services or environment, please state them here.

Answered: 36 Skipped: 48